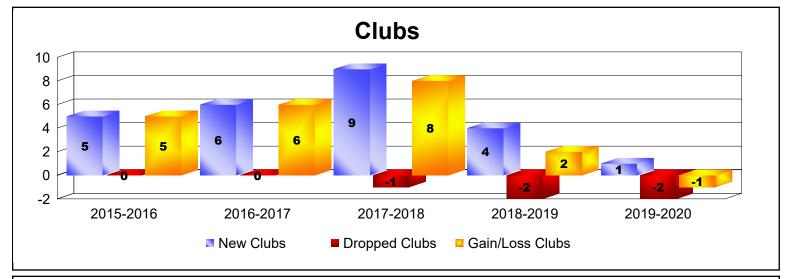
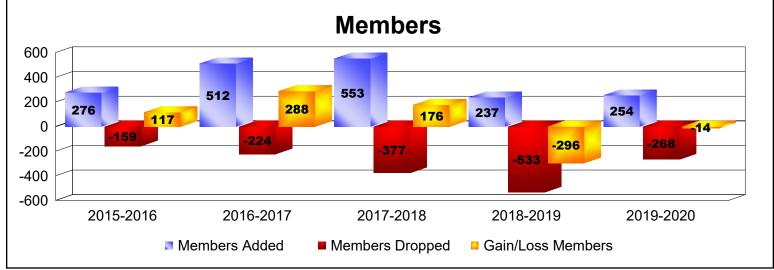
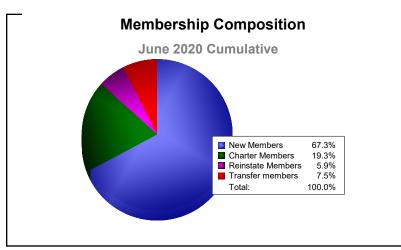
District B 7

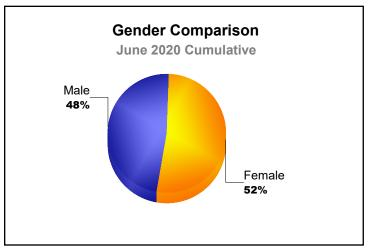
As of June 2020 Cumulative

Year	New Clubs	Dropped Clubs	Gain/ Loss Clubs	New Members	Charter Members	Reinstate Members	Transfer Members	Total Member Added	Total Members Dropped	Gain/ Loss Members
2015-2016	5	0	5	159	113	4	0	276	-159	117
2016-2017	6	0	6	355	142	7	8	512	-224	288
2017-2018	9	-1	8	277	223	28	25	553	-377	176
2018-2019	4	-2	2	106	109	11	11	237	-533	-296
2019-2020	1	-2	-1	171	49	15	19	254	-268	-14
Average	5	-1	4	214	127	13	13	366	-312	54









MBR0065 Page 1 of 1 7/7/2020 3:47:33AM